your critical assets at risk.

thycotic

HOW TO INSTANTLY SEE PRIVILEGED ACCOUNT COMPROMISE OR ABUSE

REAL TIME VIEWS OF REAL WORLD SCENARIOS WITH PRIVILEGED BEHAVIOR ANALYTICS FOR SECRET SERVER

IT and System Admins along with security professionals know that safeguarding access to privileged accounts throughout an enterprise is critical. With up to 80% of breaches involving a compromised user or privileged account, gaining insights into privileged account access and user behavior is a top priority. Even more important, identifying a breach by an outside attacker or malicious insider involving compromised privileged accounts now averages more than 140 days---an eternity in terms of putting

Imagine being able to identify a potential breach in minutes instead of months.

Privileged Behavior Analytics for Secret Server from Thycotic makes it possible with "at a glance" breach detection capabilities. That's becase Privileged Behavior Analytics (PBA) provides unique views into the access and activity of your privileged accounts in real time. These views give you the instant visibility you want and need to help spot suspected account compromise and potential user abuse.

Using advanced machine learning technology, Privilege Behavior Analytics starts with a learning period, where it observes, analyzes, and creates baselines for how every user in Thycotic Secret Server password protection software behaves. PBA utilizes key data points in creating individual user baselines, including User activity, Secret Access, Secret Sensitivity, Similar User Behavior, and Time of Access. Once typical behavior baselines are established for privileged account access activity, PBA can automatically alert administrators when users are acting outside of their normal behavior patterns – an early sign of either account compromise or insider threat abuse.

Real Time Alerts for Real World Behavioral Risks

Operating in real time, PBA delivers key views and immediate insights into potential threats or issues for privileged accounts protected by Secret Server. Administrators can readily see situational views that include: Most Active Secrets, Most Active Users, Secret Access Clock, Secret Details, and User Details. These dashboard views allow an administrator to quickly explore the details that prompted an alert, and help inform any next steps to safeguard accounts such as logging into Secret Server to revoke all privileged account access and rotating all passwords.

The following real world scenarios illustrate the power of PBA for Secret Server, enabling IT System and Security Admins to get automatic alerts for unusual behavior or access and to quickly examine details to determine if such behavior warrants further investigation.

DC | LONDON | SYDNEY

DO YOU KNOW IF ANYBODY IS ACCESSING PRIVILEGED ACCOUNTS AT 3AM?

With Privileged Behavior Analytics and Secret Server, you can quickly analyze the temporal behavior of your users, allowing you to quickly identify if there is unusual activity at odd-hours of the day. Privileged Behavior Analytics comes with a "Secret Access Clock" that allows security oversight teams the ability to rapidly analyze access behavior. These analysis tools can be further filtered down to view a specific Secret or User's behavior, in a given time period.



In this example, you can see that this privileged account has quite a bit of activity between the hours of 8am and 6pm. However, there are some events that have occurred on this account at 10pm and 11pm that are worth investigating and can be drilled into further by right clicking on the highlighted sections of interest.

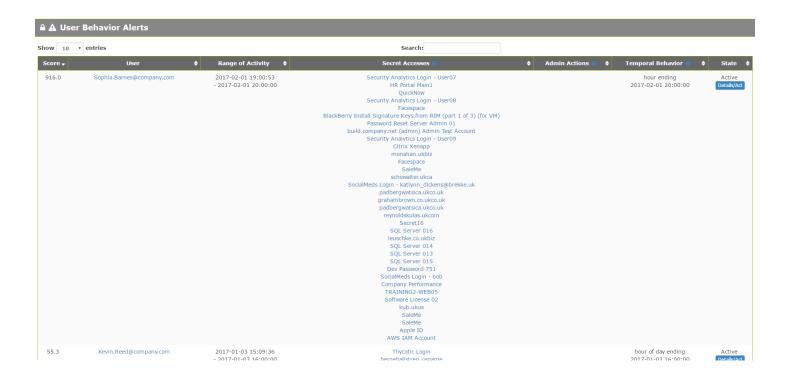


DC | LONDON | SYDNEY



HOW DO YOU KNOW IF A USER IS ACCESSING A BUNCH OF ACCOUNTS THEY DON'T NORMALLY ACCESS?

An employee accessing a bunch of accounts that they don't normally access, can be a very early and critical indication of insider threat abuse, or privileged account compromise. Privileged Behavior Analytics allows your organization to be alerted, the moment a user is acting outside of normal behavior (like suddenly accessing a bunch of highly privileged accounts they don't normally use)



In this example, this is an alert showing a user accessing a bunch of accounts they don't normally access in a 1 hour time frame – including a bunch of SQL Server accounts and other Administrative Accounts.



DC | LONDON | SYDNEY



HOW MANY PEOPLE HAVE ACCESS TO EACH OF YOUR PRIVILEGED ACCOUNTS?

With Privileged Behavior Analytics, you can quickly see a map of your privileged accounts and all the users who have access to them. Additionally, users and Secrets are grouped together into "Communities" that serve as mini-ecosystems. You can quickly see if a Secret is contained within a group of people, or if users are accessing Secrets from other departments.



In this example, we have a two-person team. You can see the people in the blue circles, and their ecosystem of Secrets in green, with lines showing access. But there are incoming access lines from outside the two-person ecosystem. Who are these users outside of the community, and should they really have access?

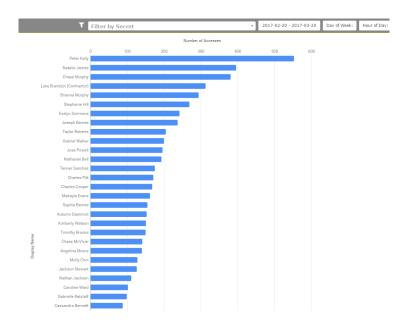


DC | LONDON | SYDNEY

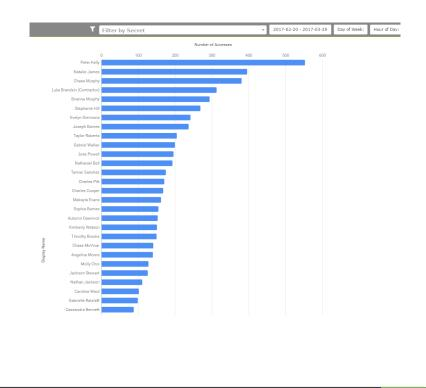


WHO ARE YOUR MOST ACTIVE USERS? OR MOST ACCESSED ACCOUNTS?

You can quickly see two different views in Privileged Behavior Analytics that allows you to quickly see your most active users at any given time, as well as your most accessed Secrets. At a glance, you can quickly see if any one user or Secret has too much exposure.



In this example, we can quickly see your most accessed accounts. You can look at a similar graph of most active users as shown below





EVERY DAY YOU MAY ENCOUNTER ANY NUMBER OF SECURITY EVENTS AND ALERTS, HOW DO YOU KNOW WHICH ARE THE MOST IMPORTANT?

Privileged Behavior Analytics uses a behavioral baseline for user access, based on a number of machine learning algorithms that take into account temporal behavior, access behavior, credential sensitivity, and similar user behavior. Once a user deviates from this baseline, they are given a threat score. The system prioritizes these threat scores, so you can focus on the alerts with the highest potential risk to your organization first.

		s://sandbox.devthycoticanalytics.com/ub_a Behavior Alerts	lerts/			@ ☆) (
10 10	• entries	;		Search:			
Severity\$	Score	User	 Range of Activity \$ 	Secret Accesses 🕥 🔶	Admin Actions 💠 Temporal Behavior 🔋 🖨	State	4
alert	96.0	Zoe.Phillips@company.com	2017-03-13 02:22:57 PM - 2017-03-13 03:00:00 PM	Online Assistance Software Online Assistance Software - Dev Online Assistance Software - Dev 3 Online Assistance Software - Tier 3 Online Assistance Software - Tier 3 backup Online Meeting - Management Login Remote Assistance - support	hour ending 2017-03-13 03:00:00 PM	Active Actions Clear	J
alert	37.3	Joseph.Barnes@company.com	2017-02-16 05:22:32 PM - 2017-02-16 06:00:00 PM	Code Analysis (1) (<i>High</i>) Code Analysis (2) Code Analysis - shared Code Analysis - user key DevTools Feed (Shared) for packages	hour ending 2017-02-16 06:00:00 PM	Active Actions Clear	
alert	33.8	Jose.Powell@company.com	2017-03-10 10:32:29 AM - 2017-03-10 11:00:00 AM	BitLocker Key BitLocker Key	hour of day ending 2017-03-10 11:00:00 AM	Active Actions Clear	
alert	32.3	Brianna.Murphy@company.com	2017-01-19 10:02:25 AM - 2017-01-25 12:00:00 PM	DataAnalysis KeyPair for Server Administrator DataAnalysis Server Account DataAnalysis Server Windows Admin Account DataAnalysis Website Training Site certificate Webinar Software	hour of day ending 2017-01-25 12:00:00 PM	Active Actions Clear	
alert	31.8	Hannah.Green@company.com	2017-03-15 10:10:05 AM - 2017-03-15 11:00:00 AM	Online Assistance Software - Dev Online Assistance Software - Dev 3 Online Assistance Software - Tier 3 Online Assistance Software - Tier 3 backup	4-hr of day ending 2017-03-15 11:00:00 AM	Active Actions Clear	j
alert	19.2	Brianna.Murphy@company.com	2017-01-03 10:45:52 AM - 2017-01-03 11:00:00 AM	AWS IAM Account COM05-QT\admin	hour of day ending 2017-01-03 11:00:00 AM	Active Actions Clear	

In this example, you can see a number of alerts that are sorted by their threat score which allows you to focus in on the most important events occurring in Secret Server. In the alerts, you can also see when the behavior happened and which Secrets or administrator actions were involved. If the alert happened because a user deviated from normal behavior, Temporal Behavior will contain a timestamp of when the unusual behavior happened. You can use Actions to choose how you will respond to the alert or clear the alert when it is resolved – any resolved alerts are recorded in the audit log.



DC | LONDON | SYDNEY



TIMING IS EVERYTHING – HOW ARE YOU NOTIFIED IF A USER IS ACTING SUSPICIOUS RIGHT NOW?

Privileged Behavior Analytics can be setup to send alerts to any number of people on your security team the moment suspicious behavior is occurring. Security teams can immediately react to these security alerts, allowing them to dive into Secret Server to view any active sessions, remediate any problems, or potentially revoke a user's access on the spot, in order to conduct a thorough investigation.

O User Setting	gs for: internal_o	lemo@thycotic.	com
Account Settings			
	Change Password		
Alert Notification Set	<u>ttings</u>		
	Email Address	(not set)	
	Alert Method	Email	
	Warn Method	🗆 Email	
	Edit		
© Global System	em Settings ø		
<u>Alert Settings</u>			
	Alert Threshold	14	0
	Warning Threshold	6	0
	Local Timezone	(UTC-05:00) Eastern	Time (US & Canada)
	Hour Display	12-hour	
	Secret Importance	Adjust Secret Importa	ance Settings
	Edit		

This screen shows the alerts settings, where you can choose how alerts are sent and who should receive them. You can configure Privileged Behavior Analytics to log alerts inside the tool, or send email notifications for certain types of alerts. If you need alerts sent to via email to be presented in your local time zone, you can set that here as well. Lastly, you can click Adjust Secret Importance Settings if you wish to tune the level of importance for any or all of your Secrets.



DC | LONDON | SYDNEY



DO YOU KNOW WHERE USERS ARE ACCESSING YOUR PRIVILEGED ACCOUNTS FROM? IS IT ALL ON-SITE, OR ARE USERS ACCESSING THEM REMOTELY?

With Privileged Behavior Analytics, you can view the IP Addresses of where your Secret Server users are connecting from. In the event of investigating an alert, you can quickly drill into a number of details about that user's activity history, including the IP Addresses and times they accessed it.

10 • entries		Search:		
User IP Address	\$	Last Seen	•	First Seen
65.186.170.43		2017-02-07 12:23:53 UTC		2016-11-30 16:43:48 UTC
94.32.12.150		2017-02-05 21:16:30 UTC		2016-12-01 02:22:48 UTC
76.253.26.89		2016-12-31 21:35:34 UTC		2016-12-31 21:35:18 UTC
ecret Accesses - Peter.Kelly@cc	ompany.com accesses of e	Previous 1 Next	0)	
	ompany.com accesses of e	ncrypted part of secrets (most recent 50	0)	
	ompany.com accesses of e		0) +	Access Method of Se
10 • entries		ncrypted part of secrets (most recent 50 Search:		Access Method of Se
10 • entries Event Timestamp	✓ Secret ID ♦	ncrypted part of secrets (most recent 50 Search: Secret Name		
10 • entries Event Timestamp 2017-02-07 12:23:53 UTC	✓ Secret ID ¢ 6185	ncrypted part of secrets (most recent 50 Search: Secret Name Group Management Server 09		VIEW

In this view, you can see the IP addresses that an individual user accessed Secret Server from.

LEARN MORE

See for yourself how Privileged Behavior Analytics for Secret Server can make the difference between spotting and stopping privileged account abuse and a potential cyber catastrophe. To learn more about Secret Server and its new Privileged Behavior Analytics capabilities, visit Thycotic's website at https://thycotic.com/pba



DC | LONDON | SYDNEY

